

### The Official Guide to the TOEFL iBT° Test Using the Digital Resources

Authentic TOEFL iBT test questions are used in this book. However, the screens and delivery formats are not identical to the actual test. When you take the actual TOEFL iBT test, you may notice some variations in how the questions are presented to you on screen.

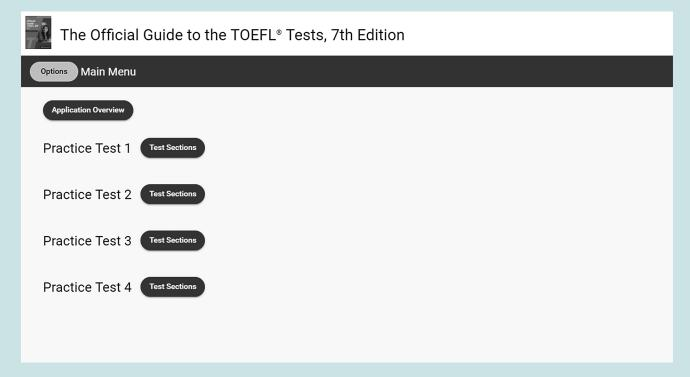
### Installation

First, go to **www.mhprofessional.com/toef17e**. Once on the site, you'll be prompted to enter your access code—if you are using a paperback, you will find your code inside the back cover. If you are using an eBook, your code will be in your ETS account. Please note that this code is redeemable only by you and a maximum of four times.

Once you enter your access code, a download will automatically begin. This download will contain the audio files you need as well as files that contain the practice tests in both PC and Mac® format.

### **Main Menu for Practice Tests**

When you launch the program, the following screen will appear:



### **Taking TOEFL iBT® Practice Tests on Your Computer**

From the **Main Menu**, choose Practice Test 1, 2, 3, or 4. Then select the test section you wish to take: **Reading**, **Listening**, **Speaking**, or **Writing**. Note that you can take each section more than once.

When you open a test section, you will first be provided with instructions for that section. A timer on the screen shows how many minutes and seconds you have left for that section. You can hide the timer if you find it distracting.

If you must take a break during the test, select **Main Menu** at the top of the screen. This will take you back to the main menu. When you are ready to resume, open the test section again, and select the **Continue** button. Your work will not be lost, and you will begin exactly where you left off. The timer clock will stop while you are on your break and will restart immediately when you resume the test. Try not to take breaks too often, because on the actual test the clock keeps running even if you leave the room on a break.

### **Answering Questions**

To answer the questions in the Reading and Listening sections, select the best answer or follow the instructions given. For some questions, you will need to select more than one answer. Select the **Next** button to move forward to the next question. In the Listening section, the **Next** button is enabled only after you select an answer choice or choices. In the Reading section, you can select the **Next** button at any time to move forward to the next question, and you can select the **Back** button to move back to the previous question.

For the Speaking section, you should record your response to each question using a recording device after you hear the instruction telling you to begin speaking. Stop recording once the response time expires.

For the Writing section, write your response to each question in the space provided within the time allowed. When all the questions in a section have been answered, select the **Next** button to complete the section.

### **Playing Audio Tracks**

In the Listening, Speaking, and Writing sections, you will listen to audio tracks. Audio controls are available at the bottom of the screen. At the end of a track, select the **Next** button to start answering questions.


### **Your Performance**

On the **Main Menu**, select any test you have taken. The percentage of questions answered correctly will be displayed for only the Reading and Listening sections. By selecting a test section and then selecting **Review**, you will be able to review the questions from that section. For the Reading and Listening sections, you will see the correct answer for each question and the rationale explaining why the answer is correct. For the Speaking section, you will be provided with important points for each question, sample responses, and rater comments on the responses. Use these to evaluate your performance on the Speaking section. For the Writing section, you will be given topic notes, sample essays, and rater comments on the essays. Use these to evaluate your performance on the Writing section.

### **Audio Files for Working Through the Tests in the Book**

You may choose to work with the tests printed in the book rather than with the tests on your computer. If so, you will still need to listen to the audio tracks. Once you copy the folder named "Audio Files" to your computer, you will be able to select the audio tracks by number as you proceed through the book. As you work through the tests in the book, a headphones symbol will indicate each time you need to play a track. Select the number of the track as instructed in the book.









Copyright © 2024, 2021, 2017, 2012, 2009 by Educational Testing Service. All rights reserved. Printed in the United States of America. Except as permitted under the United States Copyright Act of 1976, no part of this publication may be reproduced or distributed in any form or by any means, or stored in a database or retrieval system, without the prior written permission of the publisher.

### 1 2 3 4 5 6 7 8 9 LOV 29 28 27 26 25 24

### **Domestic Edition**

ISBN 978-1-265-47731-8 MHID 1-265-47731-0

e-ISBN 978-1-265-47787-5 e-MHID 1-265-47787-6

Copyright © 2024, 2021, 2017, 2012, 2009. Exclusive rights by McGraw Hill for manufacture and export. This book cannot be re-exported from the country to which it is consigned by McGraw Hill. The International Edition is not available in North America.

ETS, the ETS logo, SpeechRater, TOEFL, TOEFL iBT, and TOEFL GO! are registered trademarks of Educational Testing Service (ETS) in the United States. TOEFL GOLEARN! and MyBest are trademarks of ETS in the United States and other countries.

McGraw Hill books are available at special quantity discounts to use as premiums and sales promotions or for use in corporate training programs. To contact a representative, please visit the Contact Us pages at www.mhprofessional.com.

McGraw Hill is committed to making our products accessible to all learners. To learn more about the available support and accommodations we offer, please contact us at accessibility@ mheducation.com. We also participate in the Access Text Network (www.accesstext.org), and ATN members may submit requests through ATN.

### **Contents**


About the TOEFL iBT® Test	
Getting Started	
How to Use This Book	
All About the TOEFL iBT® Test	
Reading Section	
Listening Section	
Speaking Section	
Writing Section	
About Test Scores	
General Skill-Building Tips	
Test Preparation Tips from ETS	
<b>1</b>	
Questions Frequently Asked by Test Takers  Reading Section	
Reading Section	
Reading Section Reading Passages	
Reading Section Reading Passages Reading Questions	
Reading Section  Reading Passages  Reading Questions  Basic Information and Inferencing Questions	
Reading Section  Reading Passages  Reading Questions  Basic Information and Inferencing Questions  Inferencing Questions	
Reading Section  Reading Passages  Reading Questions  Basic Information and Inferencing Questions  Inferencing Questions  Reading-to-Learn Questions	
Reading Section  Reading Passages  Reading Questions  Basic Information and Inferencing Questions  Inferencing Questions	
Reading Section  Reading Passages  Reading Questions  Basic Information and Inferencing Questions  Inferencing Questions  Reading-to-Learn Questions  Strategies for Preparing for and Taking the Reading Section	
Reading Section  Reading Passages  Reading Questions  Basic Information and Inferencing Questions  Inferencing Questions  Reading-to-Learn Questions  Strategies for Preparing for and Taking the Reading Section  Practice Set 1	
Reading Section  Reading Passages  Reading Questions  Basic Information and Inferencing Questions  Inferencing Questions  Reading-to-Learn Questions  Strategies for Preparing for and Taking the Reading Section  Practice Set 1  Practice Set 2	
Reading Section  Reading Passages  Reading Questions  Basic Information and Inferencing Questions  Inferencing Questions  Reading-to-Learn Questions  Strategies for Preparing for and Taking the Reading Section  Practice Set 1  Practice Set 2  Practice Set 3	

3		
	Listening Section	121
	Listening Passages	121
	Conversations	121
	Lectures	122
	Listening Questions	123
	Basic Comprehension Questions	124
	Pragmatic Understanding Questions	130
	Connecting Information Questions	133
	Strategies for Preparing for and Taking the Listening Section	139
	Listening Practice Sets	141
	Practice Set 1	141
	Practice Set 2	146
	Practice Set 3	151
	Practice Set 4	156
	Practice Set 5	162
4		
	Speaking Section	167
	The Speaking Section	167
	Speaking Tasks	169
	The Independent Task	169
	The Integrated Tasks	171
	Speaking Scoring Rubric	184
	Independent Task: Question 1	184
	Integrated Tasks: Questions 2, 3, and 4	186
	Strategies for Preparing for and Taking the Speaking Section	188
	Frequently Asked Questions About the Speaking Section	189

The Writing Section The Integrated Writing Task How the Task Is Phrased Strategies for Taking the Integrated Writing Task How Responses Are Scored Integrated Writing Scoring Rubric. Sample Scored Responses for the Integrated Writing Task Writing for an Academic Discussion How Responses Are Scored Writing for an Academic Discussion Rubric Sample Scored Responses for the Academic Discussion Writing Task Practice Topics for Responding to the Writing for an Academic Discussion Task Topic List  Authentic TOEFL iBT Practice Test 1 Reading Listening Speaking Writing	Writing Section	19
How the Task Is Phrased	Γhe Writing Section	1
Strategies for Taking the Integrated Writing Task How Responses Are Scored	The Integrated Writing Task	1
How Responses Are Scored	How the Task Is Phrased	1
Integrated Writing Scoring Rubric	Strategies for Taking the Integrated Writing Task	1
Sample Scored Responses for the Integrated Writing Task Writing for an Academic Discussion How Responses Are Scored Writing for an Academic Discussion Rubric Sample Scored Responses for the Academic Discussion Writing Task Practice Topics for Responding to the Writing for an Academic Discussion Task Topic List  Authentic TOEFL iBT Practice Test 1  Reading Listening Speaking	How Responses Are Scored	1
Writing for an Academic Discussion  How Responses Are Scored	Integrated Writing Scoring Rubric	1
Writing for an Academic Discussion  How Responses Are Scored	Sample Scored Responses for the Integrated Writing Task	2
Writing for an Academic Discussion Rubric  Sample Scored Responses for the Academic Discussion Writing Task  Practice Topics for Responding to the Writing for an Academic Discussion Task.  Topic List  Authentic TOEFL iBT Practice Test 1  Reading  Listening  Speaking  Writing		
Writing for an Academic Discussion Rubric  Sample Scored Responses for the Academic Discussion Writing Task  Practice Topics for Responding to the Writing for an Academic Discussion Task.  Topic List  Authentic TOEFL iBT Practice Test 1  Reading  Listening  Speaking  Writing	How Responses Are Scored	2
Sample Scored Responses for the Academic Discussion Writing Task  Practice Topics for Responding to the Writing for an Academic Discussion Task.  Topic List  Authentic TOEFL iBT Practice Test 1  Reading.  Listening.  Speaking.  Writing.	_	
Practice Topics for Responding to the Writing for an Academic Discussion Task  Topic List		
Authentic TOEFL iBT Practice Test 1  Reading Listening Speaking Writing		
Authentic TOEFL iBT Practice Test 1  Reading  Listening  Speaking  Writing	Academic Discussion Task	2
Authentic TOEFL iBT Practice Test 1  Reading Listening Speaking Writing	Topic List	2
ListeningSpeakingWriting		
Speaking Writing	Authentic TOEFL iBT Practice Test 1	21
Writing		<b>21</b> 2
	Reading	
	ReadingListening	2
Answers, Explanations, and Listening Scripts	Reading Listening Speaking	2 2
Answers, Explanations, and Listening Scripts	ReadingListening	
	Reading Listening Speaking	
Authentic TOEFL iBT Practice Test 2	Reading Listening Speaking Writing Answers, Explanations, and Listening Scripts	
Authentic TOEFL iBT Practice Test 2  Reading	Reading	30 30
	Reading	30 2
Reading	Reading	30 3
ReadingListening	Reading	30 30

	395
Reading	397
Listening	411
Speaking	425
Writing	
Answers, Explanations, and Listening Scripts	437
Authentic TOEFL iBT Practice Test 4	487
Reading	489
Listening	
Speaking	
Writing	
Answers, Explanations, and Listening Scripts	529
Writer's Handbook for English Language Learners	581
Grammar	581
Grammar	594
Grammar	594 601
Grammar Usage Mechanics	594 601 610
Grammar	594 601 610
Grammar	594 601 610 616
Grammar  Usage  Mechanics  Style  Organization and Development  Advice to Writers	594 601 610 616 629 635





### About the TOEFL iBT Test

Read this chapter to learn

- The main features of the TOEFL iBT test
- ▶ What kind of questions are on the test
- How you can use this book to help you prepare for the test

his Official Guide has been created to help English language learners understand the TOEFL iBT test and prepare for it. By preparing for the test, you will also be building the skills you need to succeed in an academic setting and go anywhere in your career and in life.

### **Getting Started**

Start your preparation for the TOEFL iBT test by reading the following important information about the test, testing requirements, and your TOEFL iBT scores.

Undergraduate, graduate, and postgraduate programs around the world require students to demonstrate their ability to communicate in English as an entrance requirement.

The TOEFL iBT test gives test takers the opportunity to prove they can communicate ideas effectively by simulating university classroom and student-life communication. The language used in the test reflects real-life English language usage in university lectures, classes, and laboratories. It is the same language professors use when they discuss coursework or concepts with students. It is the language students use in study groups and everyday university situations, such as buying books at the bookstore. The academic reading passages are based on textbooks and other academic publications.

### **TOEFL iBT Scores Can Help You Go Anywhere**

The TOEFL iBT test measures how well test takers *use* English, not just their knowledge of the language. Because it is a valid and reliable test with unbiased, objective scoring, the TOEFL iBT test confirms that a student has the English language skills necessary to succeed in an academic setting.

That's why it's the world's premier academic English test. TOEFL iBT scores are accepted by more than 12,000 universities and other institutions in more than 160 countries, including Australia, Canada, New Zealand, the United States,

the United Kingdom, and all across Europe and Asia. The test is administered at thousands of secure, ETS-approved test centers in more than 180 countries. More than 35 million people around the world have taken the TOEFL test to help achieve their dreams.

### Who Creates the TOEFL iBT Test?

The TOEFL iBT test is developed and administered by ETS, the world's largest private educational testing and measurement organization. Our mission is to advance quality and equity in education. Providing fair, valid, and reliable assessments is central to why we exist.

### Who Is Required to Take the TOEFL iBT Test?

Most colleges and universities where English is the language of instruction require an English proficiency test. The TOEFL iBT test is the most widely accepted English-language test worldwide, so it's a great choice to meet those requirements. Be sure to check with each institution where you are applying to confirm what scores they accept.

### How Is the TOEFL iBT Test Used in the Admissions Process?

Your test scores will be considered together with other information you supply to the institution to determine if you have the appropriate academic and language background to be admitted to a regular or modified program of study. Often, your field of study and if you are applying as a graduate or undergraduate student will determine what TOEFL iBT scores you need.

### Is There a Minimum Acceptable Score?

Each institution that uses TOEFL iBT scores sets its own minimum level of acceptable performance. These minimums vary from one institution to another, depending on factors such as the applicant's field of study, the level of study (undergraduate or graduate), whether the applicant will be a teaching assistant, and whether the institution offers English as a Second Language support for its students.

### **How to Use This Book**

This book and its digital resources give you instruction, practice, and advice on strategies for performing well on the TOEFL iBT test.

• **Chapter 1** provides an overview of the test, information about test scores, and an introduction to the on-screen appearance of the different parts of the TOEFL iBT test, along with general test-taking suggestions.

- **Chapters 2, 3, 4, and 5** provide in-depth discussions of the kinds of questions that appear in each section of the test. Each chapter also includes practice questions and explanations of correct answers so that you will understand the language skills that are being tested in each section.
- **Chapters 6–9** provide four full-length TOEFL iBT tests that will give you an idea of how you might perform on the actual test.
- **Chapter 10** is the Writer's Handbook for English Language Learners, a guide to help you write essays in English. It covers grammar, usage, mechanics, style, and organization and development. In addition, it contains a discussion of different types of essays, tips on how to improve your writing by revising, editing, and proofreading, and a glossary.
- The **digital download** supplied with this book provides on-screen versions of the full-length tests from Chapters 6–9. It also includes numbered audio tracks for all of the listening materials that accompany the practice questions in this book. For more information about how to use the digital resources, see the instruction page in the front of the book.

You can use this book to familiarize yourself with the format and content of the test, and to understand the language skills you will need to succeed on it. For additional practice tests and other materials, visit **ets.org/toefl/shoptestprep**.

Practice tests include TOEFL Practice Online, which offers an on-screen appearance and experience similar to the actual test, so you can become familiar with the way the test is delivered and what it is like to answer the questions under timed conditions. You also will receive performance feedback and scores for all four skills within 24 hours.

Use the practice tests in this book and from TOEFL Practice Online to determine which of your skills are the weakest. Then follow the advice in each skill chapter to improve those skills. You should use other materials to supplement the practice test questions in this book.

Because the TOEFL iBT test is designed to assess the actual skills you will need to be successful in your studies, the very best way to develop the skills being measured is to study in an English program that focuses on:

- communication using all four skills, especially speaking
- integrated skills (for example, listening/reading/speaking, listening/reading/writing)

However, even students who are not enrolled in an English program should practice the underlying skills that are assessed on the TOEFL iBT test. In other words, the best way to improve performance on the test is to improve your skills. Each chapter of this book gives you explicit advice on how to connect your learning activities to the kinds of questions you will be asked on the test. Perhaps you want to improve your score on the Reading section. The best way to improve your English reading skills is to read frequently and to read many different types of texts in various subject areas (sciences, social sciences, arts, business, and others). It is best to progress to reading texts that are more academic in style, the kind that would be found in university courses.

In addition, you might try these activities:

- Scan the passages to find and highlight key facts (dates, numbers, terms) and information.
- Increase vocabulary knowledge, perhaps by using flash cards.
- Rather than carefully reading each word and each sentence, practice skimming a passage quickly to get a general impression of the main idea.
- Choose some unfamiliar words in the passage and guess the meanings from the context (surrounding sentences).
- Practice making inferences and drawing conclusions based on what is implied in the passage as a whole.

### All About the TOEFL iBT Test

The TOEFL iBT test consists of four sections: Reading, Listening, Speaking, and Writing. The estimated time to complete the test is under two hours, and all sections are taken on the same day.

### **Key Features**

- The TOEFL iBT test measures all four language skills that are important for effective communication: reading, listening, speaking, and writing, emphasizing the test taker's ability to use English effectively in academic settings.
- It reflects how language is really used with integrated tasks that combine more than one skill, just as in real academic settings. The integrated questions ask test takers to:
  - read, listen, and then speak in response to a question
  - listen and then speak in response to a question
  - o read, listen, and then write in response to a question
- It represents the best practices in language learning and teaching. In the past, English instruction focused on learning *about* the language (especially grammar), and students could receive high scores on tests without being able to communicate in English. Now teachers and learners understand the importance of using English to communicate, and activities that integrate language skills are popular in many English language programs.

### **Format**

- The TOEFL iBT test is administered securely and conveniently around the world at test centers and at home.
- Instructions for answering questions are given with each section.

- The test is not computer-adaptive. Each test taker receives items that cover the full range of ability.
- Test takers can take notes throughout the entire test. At the end of testing, all notes are destroyed to ensure test security.
- The Listening and Speaking sections include English-speaker accents from North America, the U.K., Australia and New Zealand, to better reflect the variety of accents you might encounter while studying abroad. To hear samples, visit www.ets.org/toefl/ibt/about/content/.
- For the Speaking section, test takers speak into a microphone. Responses are recorded digitally and sent to ETS to be scored.
- For the Writing section, test takers type their responses. The typed responses are sent to ETS for scoring.
- For the Speaking and Writing responses, ETS uses both certified human raters and artificial intelligence (AI) scoring to provide a complete and accurate picture of a test taker's ability.
- After finishing the test, test takers will be able to view their unofficial scaled scores for the Reading and Listening sections. Scoring of the Speaking and Writing sections takes place only after the test administration and cannot be provided in real time.
- Official scores are reported both online and by mail.

The following chart shows the number of questions and the estimated timing for each section.

### **Test Format**

Test Section	Number of Questions	Estimated Timing
Reading	2 passages, 10 questions per passage	35 minutes
Listening	3 lectures, 6 questions each 2 conversations, 5 questions each	36 minutes
Speaking	4 tasks: 1 independent and 3 integrated	16 minutes
Writing	1 integrated task	20 minutes
	1 writing for an academic discussion task	10 minutes

### **Toolbar**

The on-screen toolbar in each section allows you to navigate through the test with ease. The following are examples of testing tools from the Reading and Listening sections of the test. The section is always listed in the upper left-hand corner of the toolbar.

### The toolbar for the Reading section has some important features.



You can view the entire passage when answering questions. For some questions, you need to select the **View Passage** to see the entire passage.

You can view all your answers by selecting **Review**. This allows you to return to any other question and change your answer. You can also see which questions you have skipped and still need to answer.

In the Reading section you can also select **Back** at any time to return to the previous question.

### This is what the toolbar looks like in the Listening section.



- You will always know which question you are on and how much time remains for answering questions in the section. It is possible to hide the clock by selecting Hide Time.
- **Volume** allows you to adjust the volume as you listen.
- **Help** allows you to get relevant help. When you use the **Help** feature, the clock does not stop.
- **Next** allows you to proceed to the next question. In the Listening section, you cannot see a question again once you select **Next**.

### **Reading Section**

### **Academic Reading Skills**

The Reading section measures your ability to understand university-level academic texts and passages. In many academic settings around the world, students are expected to read and understand information from textbooks and other academic materials written in English. The following are three purposes for academic reading

### **Reading to find information**

- effectively skimming text for key facts and important information
- increasing reading fluency and rate

### **Basic comprehension**

- understanding the general topic or main idea, major points, important facts and details, vocabulary in context, and pronoun references<sup>1</sup>
- making inferences<sup>2</sup> about what is implied in a passage

### Reading to learn

- recognizing the organization and purpose of a passage
- understanding relationships between ideas
- organizing information into a summary in order to recall major points and important details
- inferring how ideas throughout the passage connect

### Description

### **Reading Section Format**

Length of Each Passage	Number of Passages and Questions	Estimated Timing
Approximately 700 words	2 passages	35 minutes
	10 questions per passage	

### **Reading Passages**

The TOEFL iBT test uses reading passages from university-level books that introduce a discipline or topic. The excerpts are changed as little as possible so the test can measure how well test takers can read real-world academic materials.

The passages cover a variety of subjects. You should not be concerned if you are unfamiliar with a topic. The passage contains all the information needed to answer the questions.

<sup>1.</sup> Pronoun references: The nouns that pronouns refer to in a passage

<sup>2.</sup> Make an inference: To comprehend an argument or an idea that is strongly suggested but not explicitly stated in a passage

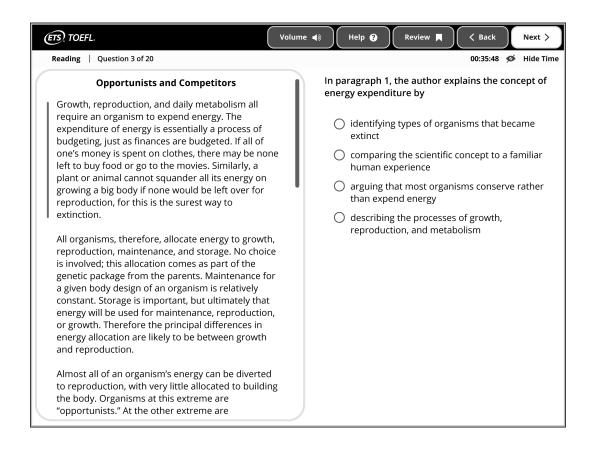
All passages are classified into three basic categories:

- exposition<sup>3</sup>
- argumentation<sup>4</sup>
- historical and biographical narrative

Often, passages present information about the topic from more than one perspective or point of view. This is something you should note as you read. Usually, you are asked at least one question that allows you to demonstrate that you understood the general organization of the passage. Common organization types that you should be able to recognize are:

- classification
- compare/contrast
- cause/effect
- problem/solution

You must read through or scroll to the end of each passage before receiving questions on that passage. Once the questions appear, the passage appears on the left side of the computer screen. The questions are on the right.



<sup>3.</sup> Exposition: Material that provides an explanation of a topic

<sup>4.</sup> Argumentation: Material that presents a point of view about a topic and provides evidence to support it

You do *not* need any special background knowledge to answer the questions in the Reading section correctly. The definition of special-purpose words or phrases in the passage may be provided. If you select a hyperlinked word, a definition appears in the lower right part of the screen.

The estimated time to complete the Reading section is 35 minutes, but you'll be allowed up to 36 minutes.

### **Reading Question Formats**

There are four question formats in the Reading section:

- questions with four choices and a single correct answer in traditional multiple-choice format
- multiple-choice questions with more than one answer (for example, two correct answers out of four choices)
- questions with four choices and a single answer that ask test takers to "insert a sentence" where it fits best in a passage
- reading-to-learn questions that have more than four choices and require more than one answer

### **Features**

### **Reading-to-Learn Questions**

These questions test your ability to recognize how the passage is organized and understand the relationships among facts and ideas in different parts of the passage.

You are asked to sort information by placing the text options provided into a **summary** (see the example on the next page). The summary questions are worth up to 2 points each. Partial credit is given for summary questions.